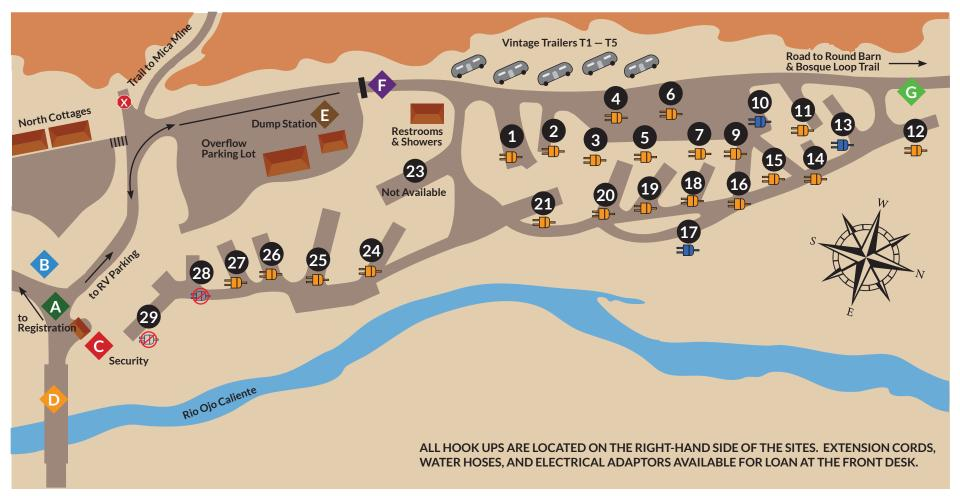


# RV PARK & CAMPGROUND



## Front Desk:

Open 7:30 AM to 10PM Call 505.927.4863 for assistance at any time.

# The Artesian Restaurant & Wine Bar

The Restaurant serves breakfast, lunch & dinner. Please check with front desk for hours of operation as they change seasonally.

Dinner reservations are required Call 575.999.5413 to reserve

## Mineral Pools & Bathhouse Hours:

7:30 AM - 9:00 PM (lobby closes at 10 PM)

#### **Private Pools**

9:00 AM - 9:00 PM (last reservation is 8 PM)

# Spa

9:00 AM - 9:00 PM (last reservation is 8 PM)

# Steam & Sauna:

7:30 AM - 9:00 PM

Due to remote location, our dump fee is \$20 + taxEntry to Springs is 20% off with RV stay





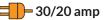






RV Park Security Gate

Road to Round Barn



















# RV PARK & CAMPGROUND

Please note- the site dimensions listed are for overall length & width of site. Sites do not have additional parking for tow vehicles and must be factored into the entire length of your rig. Please measure your trailer and tow vehicle before making a reservation.

Overflow parking is available for tow vehicles to accommodate longer trailers/campers.

SITE	DESCRIPTION OF SITE	SITE SIZE	ELECTRIC SUPPLY	TYPE
1	Long RV / Trailer / Camper	60' x 25'	30/20 amp	Back-in
2	Small RV / Trailer / Camper	45' x 15'	30/20 amp	Pull-in
3	Small RV / Trailer / Camper (No Shade)	40' x 15'	30/20 amp	Pull-in
4	RV (32' or less) / Trailer / Camper (No Shade)	43' x 18'	30/20 amp	Pull-in
5	RV (32' or less) / Trailer / Camper (No Shade)	43' x 18'	30/20 amp	Pull-in
6	RV (32' or less) / Trailer / Camper (No Shade)	43' x 18'	30/20 amp	Pull-in
7	RV (32' or less) / Trailer / Camper (No Shade)	43' x 18'	30/20 amp	Pull-in
9	RV (32' or less) / Trailer / Camper (No Shade)	43' x 18'	30/20 amp	Pull-in
10	RV (32' or less) / Trailer / Camper (No Shade)	43' x 18'	50 amp	Pull-in
11	Long RV / Trailer / Camper	60' x 15'	30/20 amp	Pull-in
12	RV (32' or less) / Trailer / Camper	50' x 20'	30/20 amp	Back-in
13	RV (32' or less) / Trailer / Camper (No Shade)	50' x 16'	50 amp	Back-in
14	Tiny site, Tent Trailer / Teardrop Camper	32' x 15'	30/20 amp	Back-in
15	RV (32' or less) / Trailer / Camper	36' x 18'	30/20 amp	Pull-thru
16	RV (32' or less) / Trailer / Camper	39' x 15'	30/20 amp	Pull-thru
17	RV (32' or less) / Trailer / Camper	75' x 15'	50 amp	Pull-thru
18	RV (32' or less) / Trailer / Camper	40' x 25'	30/20 amp	Back-in
19	RV (32' or less) / Trailer / Camper	50' x 19'	30/20 amp	Back-in
20	RV (32' or less) / Trailer / Camper	60' x 25'	30/20 amp	Back-in
21	RV (32' or less) / Trailer / Camper	45' x 20'	30/20 amp	Back-in
23	Not Currently Available	-	-	-
24	Tiny site, RV (24' or less) / Trailer / Camper	45' x 14'	30/20 amp	Back-in
25	RV (24' or less) / Trailer / Camper	50' x 20'	30/20 amp	Back-in
26	Tiny site, RV (20' or less) / Tent Trailer/ Camper	46' x 20'	30/20 amp	Pull-in
27	Tiny site, RV (20' or less) / Tent Trailer/ Camper	45' x 14'	30/20 amp	Back-in
28	Tent Only	22' x 25'	No Power	Back-in
29	Tent Only	50' x 22'	No Power	Back-in

30/20 amp

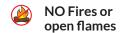












ALL HOOK UPS
ARE LOCATED ON
THE RIGHT-HAND
SIDE OF THE SITES.
EXTENSION CORDS,
WATER HOSES,
AND ELECTRICAL
ADAPTORS
AVAILABLE FOR LOAN
AT THE FRONT DESK.